



Agenda



Overview of February 2023 Amendment to FY 2020-2024 Plan

- Plan Highlights
- Capacity Program
- Capital Improvement
- Reso A
- MWLBE

Proposed 5 Year Capital Plan for FY 2025-2029

- Proposed Plan Highlights
- Proposed Capacity Program

Comment Form
Questions and Comments



2020-2024 Capital Plan

Total Amount: \$19.4 Billion

Capacity: \$7.95 Billion

Capital Improvement: \$7.94 Billion

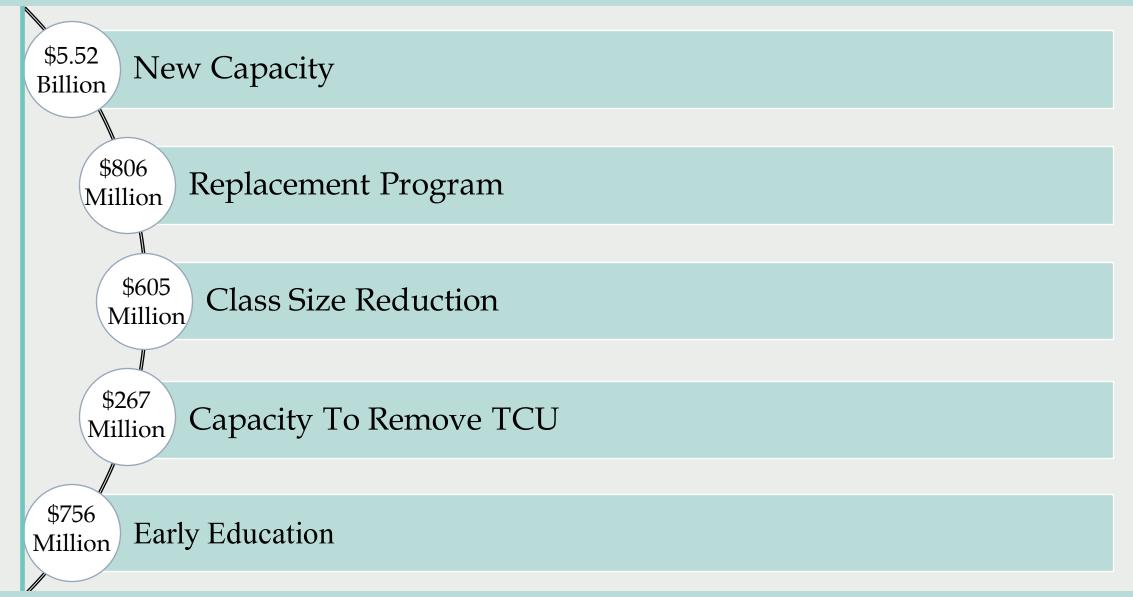
Mandated: \$3.47 Billion

Citywide Highlights



Capacity Program

\$7.95 Billion




Queens Capacity

District	8) 4 4 7	Total Seats *D75	Anticipated Occupancy
24	PROJECT #1	865	Sep-27
24	P.S. @ 69-02 QUEENS BOULEVARD	451	Jun-26
25	P.S. 32	346	Jun-24
25	P.S. 169	627	Aug-24
25	PROJECT #2	865	Sep-27
25	PROJECT #4	451	Jun-27
25	PROJECT #8	600	Jun-28
25	P.S. @ 23-50 WATERS EDGE DRIVE	*547	Sep-26
26	P.S. 26	*399	Jun-25
26	P.S. 41	*473	Sep-24
26	P.S. 46	435	Jun-23
26	J.H.S. 216	463	Sep-26
26	PROJECT #1	600	Jul-28
27	P.S. 223	*120	Sep-23
27	P.S. @ 101-11 104TH STREET	229	Sep-25
<u>27</u> 27	P.S. @ 140 BEACH 112 STREET	463	Sep-23
	PROJECT #2	822	Feb-27
<u>28</u> 28	P.S. 160 P.S. 174	354 403	Aug-25
28	P. 5. 174 PS 182 ANNEX	100	Jun-24 Mar-25
28	PROJECT #1	600	
28	PROJECT #3	351	Aug-27 Sep-26
29	P.S. 95	229	
29	P.S. 116	325	Jun-26
30	P.S. @ PARCEL C	*547	Sep-26
30	P.S. 85 ANNEX	451	Sep-24
30	P.S. @ 23-10 43RD AVENUE	*547	Jun-27
30	I.S. @ 44-59 45 AVENUE	599	Jun-27
30	PROJECT #3	947	Jun-28











Capital Improvements

How

- BCAS (Building Condition Assessment Survey)
- DSF Reported Issues
- Mandated Repairs
- Reso A
- CEC Request

Projects

Exterior masonry, Windows,
Parapets, Flood elimination,
Roof replacement



APlaygrounds

Auditoriums

Gymnasium upgrades



District 30 CIP Highlights

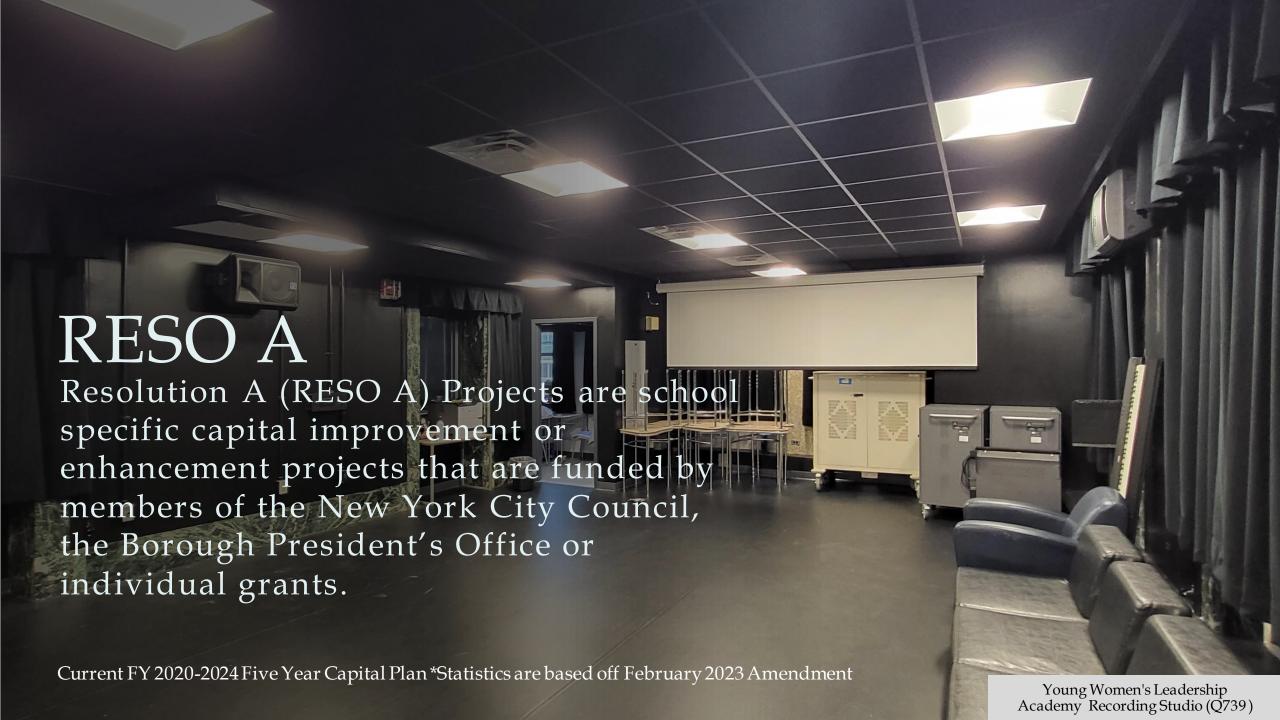
Category	Count	Total Estimated Cost
Accessibility	2	\$503,222
Auditorium Upgrade	2	\$1,163,000
Boiler Conversion	1	\$4,568,070
Climate Control	1	\$2,061,930
Domestic Piping	3	\$628,430
Electrical Systems	11	\$2,697,431
Exterior Masonry	6	\$11,678,825
Flood Elimination	6	\$8,347,081
Heating Plant Upgrade	13	\$4,864,987
Low-Voltage Electrical System	2	\$2,180,660
Parapets	5	\$8,714,952
Playgrounds	1	\$94,993
Reinforcing Support Elements	1	\$355,921
Roofs	4	\$10,412,262
School Safety	18	\$2,095,505
Toilets - Students	12	\$1,147,034
Ventilation	1	\$202,020
Windows	1	\$7,742,514





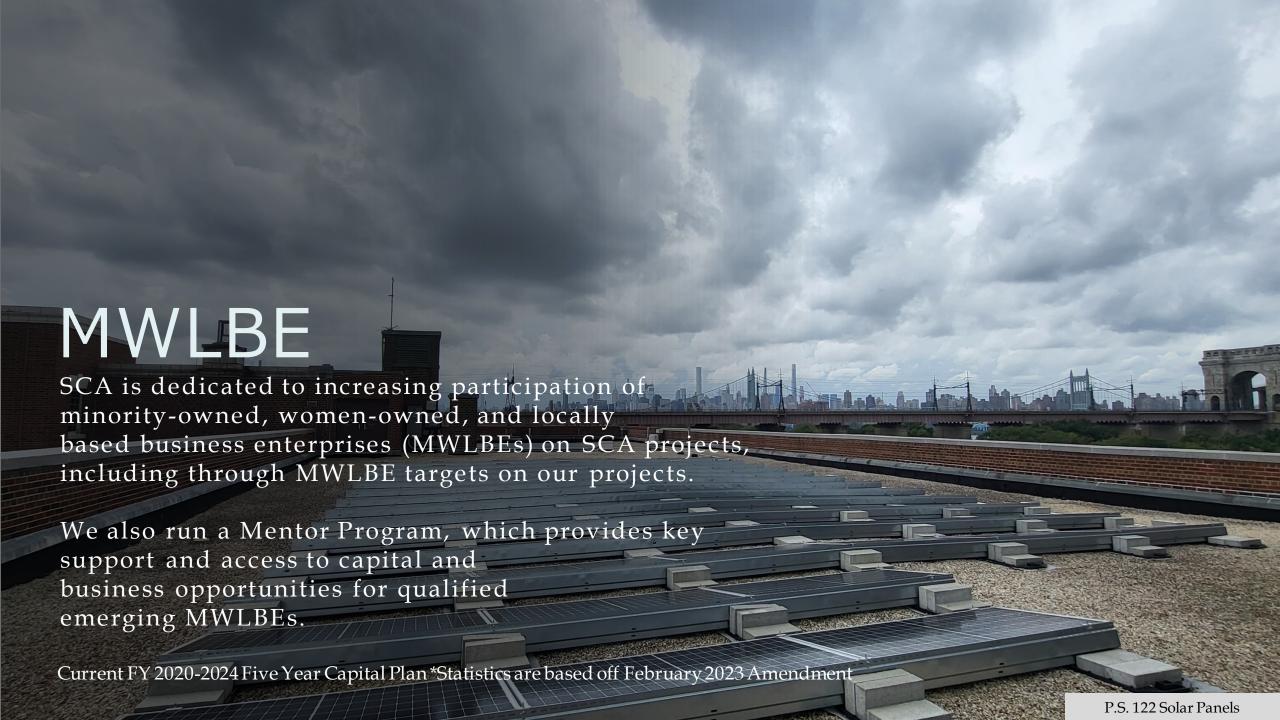






District 30 Reso-A Highlights

Category	Count	Total Estimated Cost
Air Conditioning Split System	4	\$1,240,000
Auditorium Upgrade	9	\$3,960,526
Cafeteria / Multipurpose Room Upgrade	2	\$800,000
Electrical Systems	1	\$160,000
Gymnasium Upgrade	3	\$562,400
IP Surveillance Camera Installation	1	\$400,000
Library Upgrade	3	\$1,104,933
Low-Voltage Electrical System	1	\$800,000
Miscellaneous	8	\$255,114
Playgrounds	5	\$3,197,527
Room Conversions / Partitioning	3	\$1,024,000
Safety Systems	1	\$40,000
Science Lab Upgrades	16	\$3,988,657
Technology	91	\$8,375,131
Toilets - Students	3	\$392,000



MWLBE

District	MWLBE Estimated Cost Total	Total amount of Projects	Total amount of MWLBE Firms
30	\$36,649,758.03	16	5

MWLBE



Proposed 2025-2029 Capital Plan

Total Amount: \$17 Billion

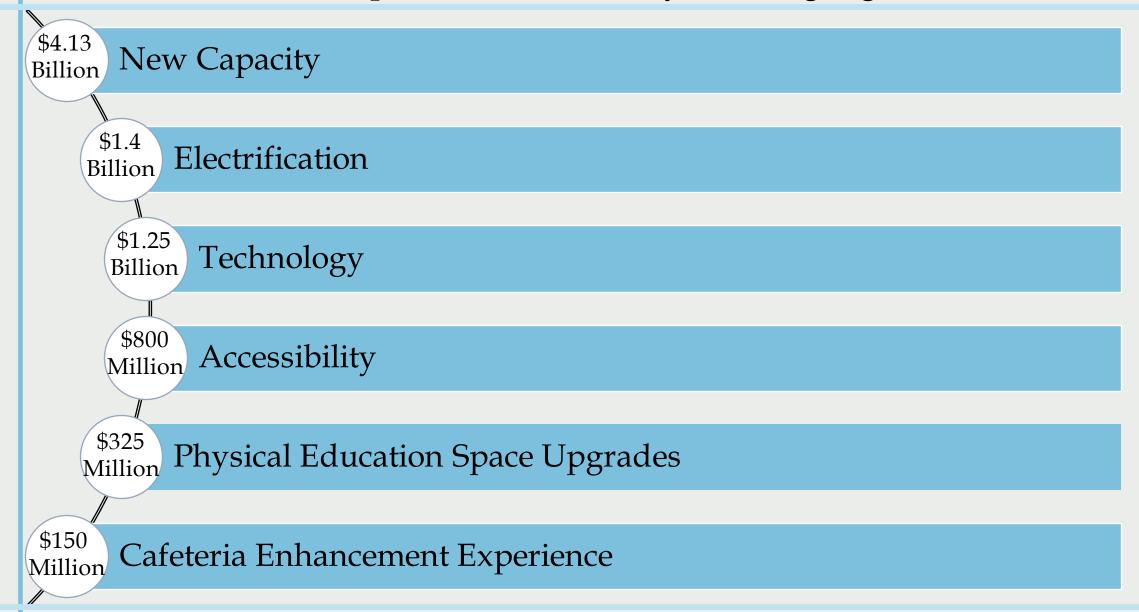
Capacity: \$4.98 Billion

Healthy Schools: \$2.25 Billion

Capital Improvement: \$6.37 Billion

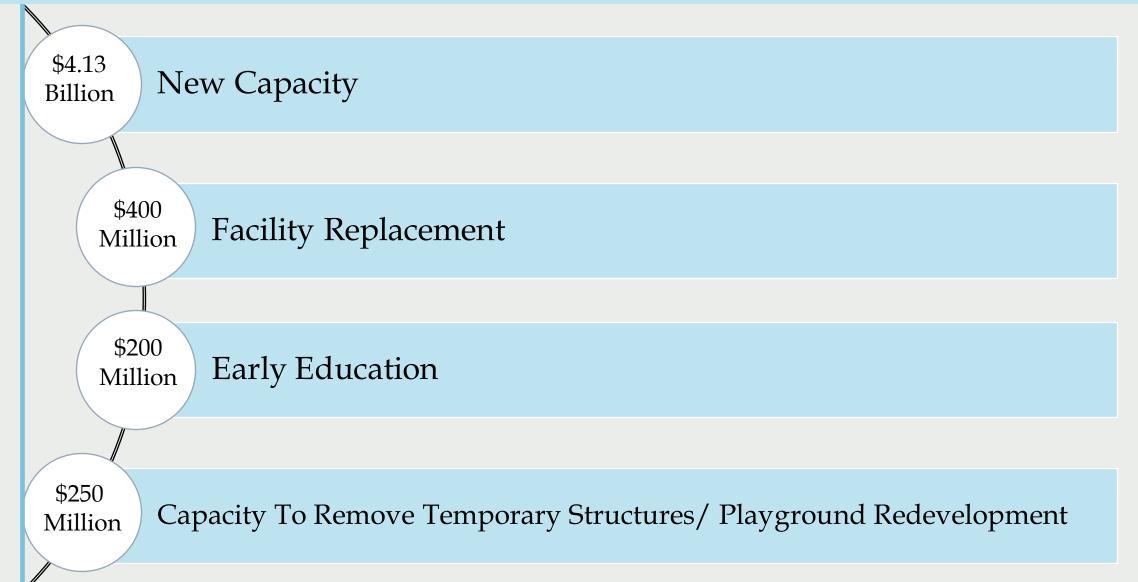
Mandated: \$3.40 Billion

Proposed 2025-2029 Citywide Highlights



Capacity Program

\$4.98 Billion



Healthy Schools Highlights



Continue investing in electrifying existing facilities and addressing failing boilers to provide clean and environmentally-friendly facilities



Create health and nutrition learning spaces with a focus on underserved neighborhoods



More funding allocated to upgrade athletic fields, pools, gyms and playgrounds



Continue
implementation of
successful
programs such as
the Cafeteria
Experience
Enhancement

District 30 CIP Highlights

Category	Count	Total Estimated Cost
Cafeteria / Multipurpose Room Upgrade	3	\$1,328,155
Low-Voltage Electrical System	1	\$3,232,230
Playgrounds	1	\$2,167,664
School Safety	1	\$258,900



Community Education Council Request Form 2023 - 2024

Instructions: Complete this form using the drop-down boxes (where available). Use the Tab key to move between fields. Completed forms must be sent to Cinput@nycsca.org no later than Friday, January 12th, 2024.

Maintenance items should be referred to the Division of School Facilities (DSF) via a Work Order Request.

Requesting Person's First Name:	What is a Request?
Requesting Person's Last Name:	A request is a single item of work in a given school building. Each
Requesting Person's Title:	request should be listed in priority order on separate lines.
CEC District:	For example, an auditorium upgrade and an electrical upgrade in a
CEC Phone Number:	given school is considered two requests and should be listed
CEC Street Address:	separately.
CEC Floor/Suite/Apt #:	
CEC City:	
OFC 7to Codes	

		er of importance			
Click in the field under the heading "Borough" next to Priority					
Priority #	Borough	Building Address	Name of School Organization		Description of Request (one request per line)
1					
2					
3					
4				-	
5					

	ADDITIONAL REQUESTS - Additional requests (will be reviewed AFTER Primary requests) ↓					
ADDITIONAL	REQUESTS -	Additional requests (will be	reviewed <u>AFTER</u> Primary requests) ↓			
Priority #	Borough	Building Address	Name of School Organization	Description of Request (one request per line)		
6						
7						
8						
9						
10						
11						
12						
13						
14						
15						
16						
17						
18						
19						
20						
21						
22						
23						
24						
25						

External Affairs Manager

Ben Goodman

718-472-8026

bgoodman@nycsca.org

External Affairs Director

Yvette Knight

718-472-8199

yknight@nycsca.org

CEC Building Comment Form Information

718-472-8709

council@nycsca.org